Annex 3

MM

IIII III





BURRELL FOLEY FISCHER ARCHITECTS AND URBAN DESIGNERS



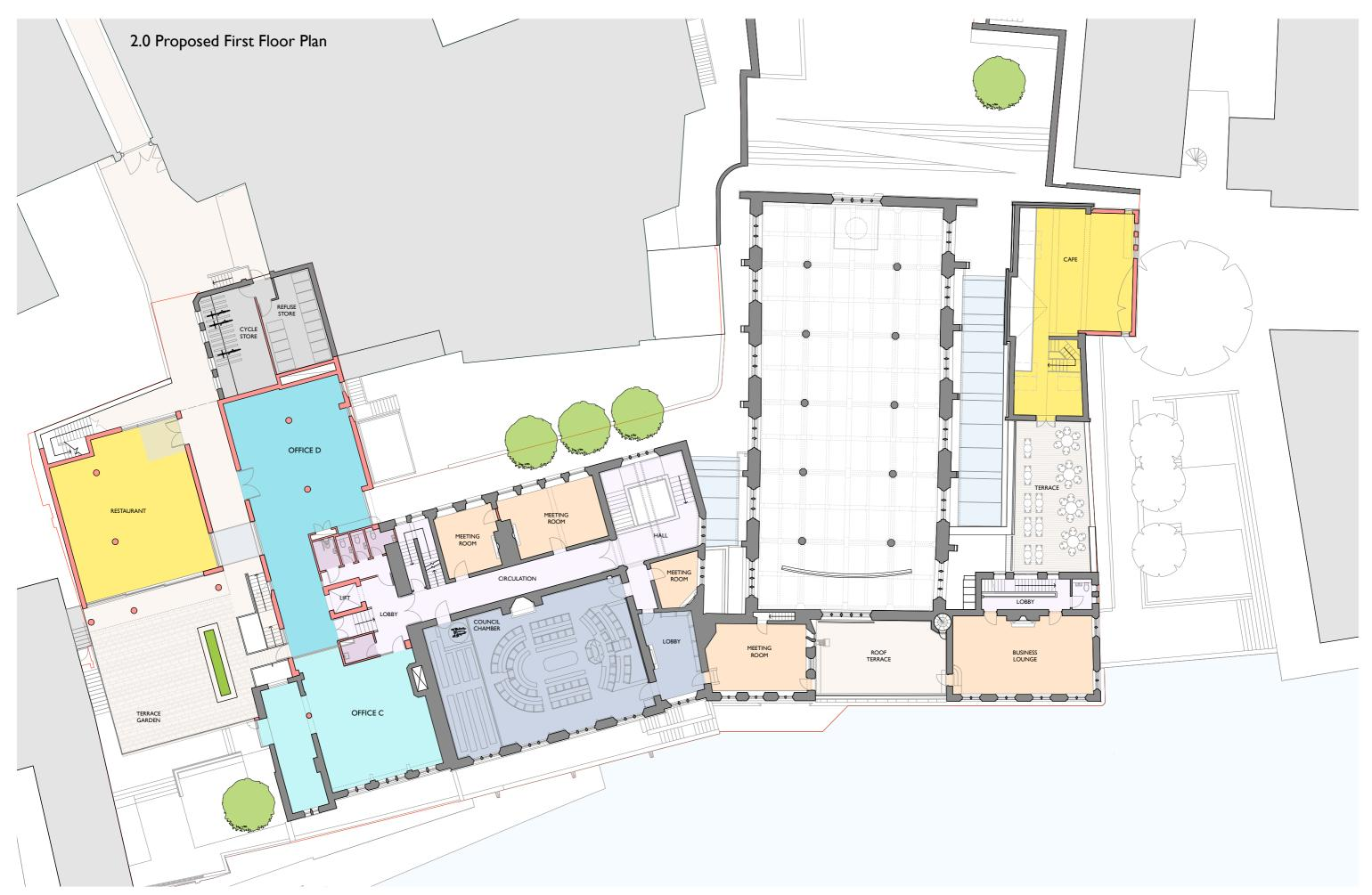
BURRELL FOLEY FISCHER ARCHITECTS AND URBAN DESIGNERS Copyright®



PLANT / STORAGE
CIRCULATION
ANCILLARY
PUBLIC REALM







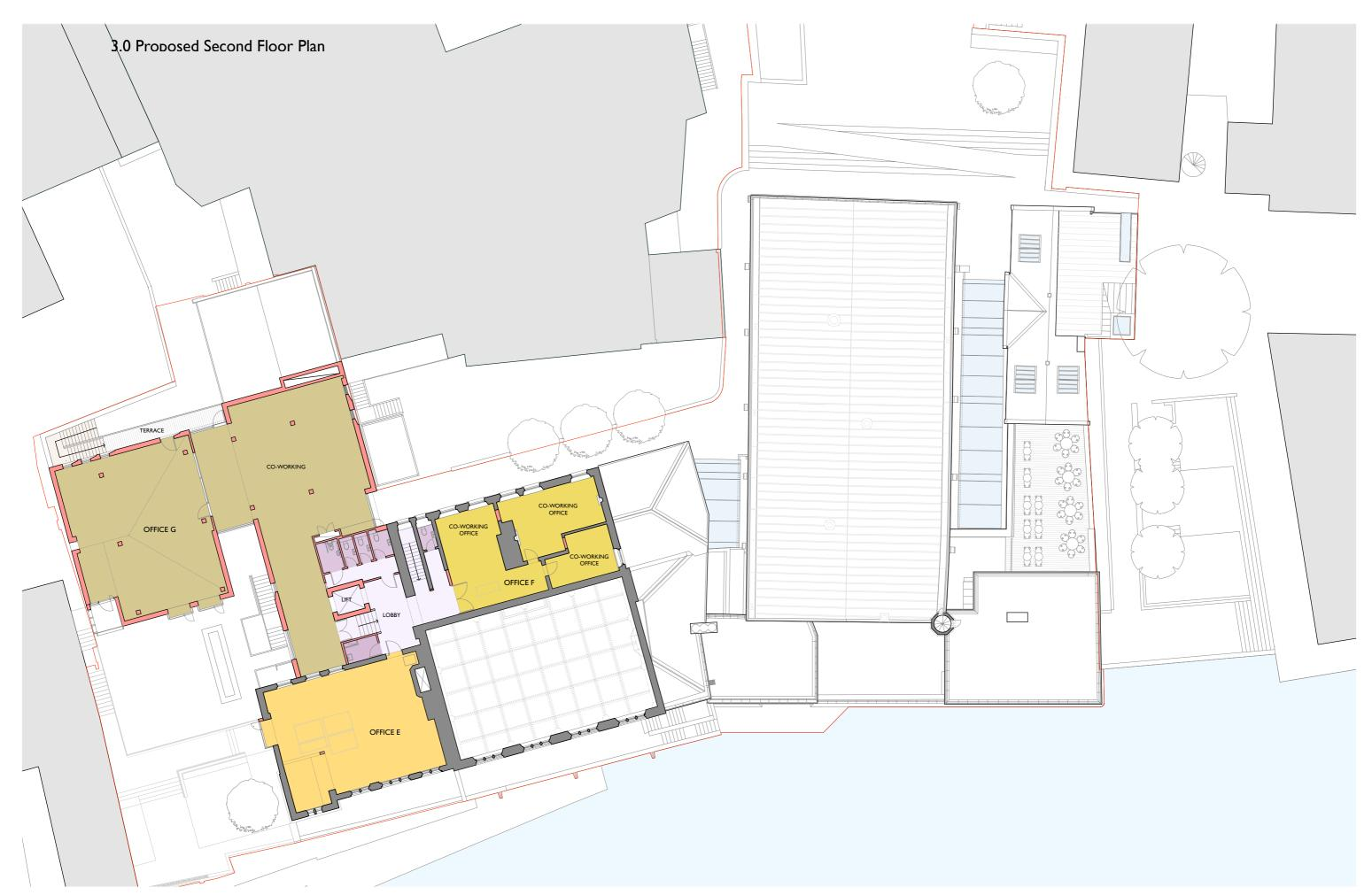
BURRELL FOLEY FISCHER ARCHITECTS AND URBAN DESIGNERS Copyright® KEY: COMMERICAL MEETING ROOM CIRCULATION

ANCILLARY
PUBLIC REALM OFFICE C : 107.7sqm OFFICE D : 126.9sqm

CYCLE/STORE

YORK

DA DR SC



BURRELL FOLEY FISCHER ARCHITECTS AND URBAN DESIGNERS Copyright®





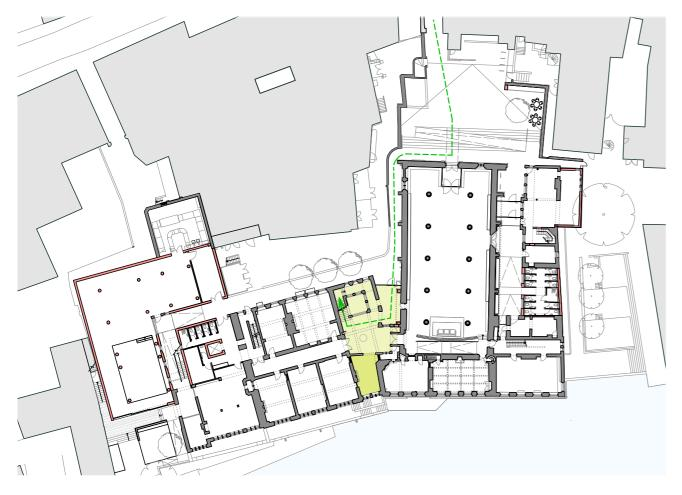


Diagram to show circulation and access for Council Chamber use at proposed ground floor.

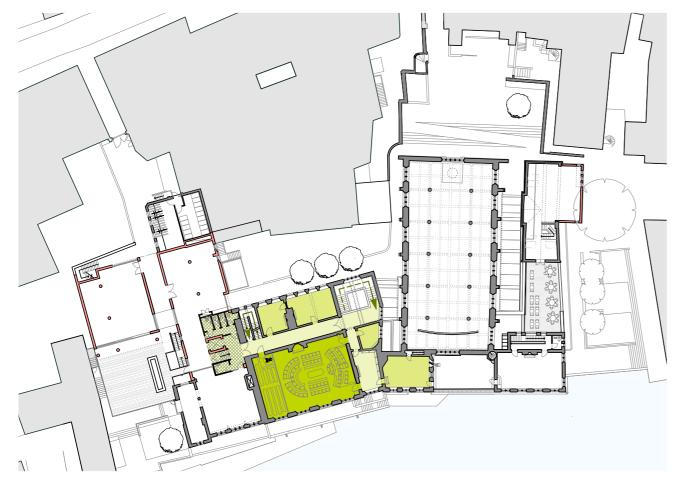


Diagram to show circulation and access for Council Chamber use at proposed first floor.

4.0 Council Chamber Use & Circulation

5.0 Guildhall Use: Civic / Ceremonial & Circulation

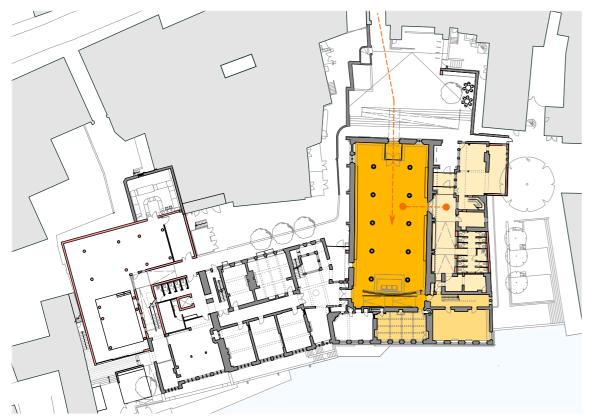


Diagram to show circulation and access for The Guildhall during Civic and Ceremonial events. Access is through Common Hall Yard and the main door to The Guildhall. Interconnectivity is provided to the South Range ancillary accommodation of café space, WC's and furniture store through the proposed new opening. During such events the meeting room and Business Club shall be closed to the public and office users for additional supportive break-out space such as robing etc.

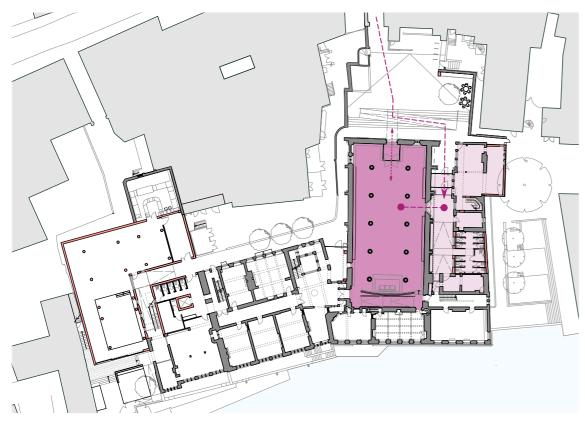


Diagram to show circulation and access for The Guildhall during public events such as concerts or exhibitions. Access is through the glazed South Range Slype space, with an additional entrance through the main Guildhall door if required. Interconnectivity is provided to the South Range ancillary accommodation of café space, WC's and furniture store through the proposed new opening.

6.0 Office Tenant Use & Circulation



Diagram to show circulation and access for the office tenants, and Business Club at ground floor. Access is through the glazed South Range Slype space past the ancillary accommodation of café space, WC's and furniture store. Interconnectivity to the offices is provided behind the Guildhall screen via the proposed ramp.

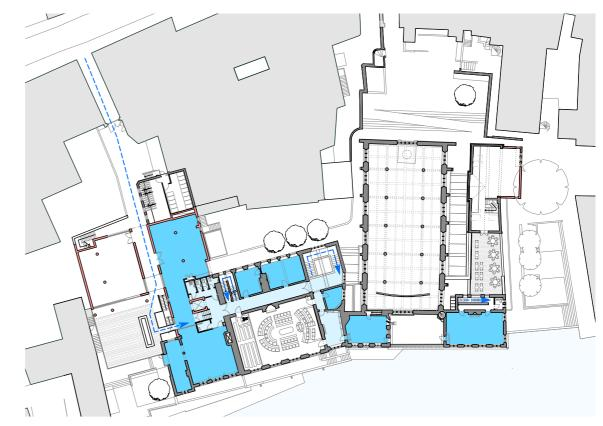


Diagram to show circulation and access for the office tenants, and Business Club at ground floor. Access is through the glazed South Range Slype space past the ancillary accommodation of café space, WC's and furniture store. Interconnectivity to the offices is provided behind the Guildhall screcen via the proposed ramp.